



Filter Cards									
	Model Number	Inductance Line to Line	Continuous Current	Voltage Rating					
	FC1010	20μΗ	10A	200V					
Filter Cards for Single Phase Loads: Brushed Motors, Voice Coils, and other Single Phase Loads	FC10010	200μΗ	10A	250V					
bi usi led Motors, Voice Colls, and other Single Friase Loads	FC15030	300μΗ	30A	400V					
	BFC1010	20μΗ	10A	200V					
Filter Cards for Three Phase Loads:	BFC10010	200μΗ	10A	250V					
Brushless Motors, Linear Motors, and other Three Phase Loads	BFC15030	300μΗ	30A	400V					
	BFC15030800	300μΗ	30A	800V					







FC1010

FC10010

FC15030









BFC1010

BFC10010

BFC15030

BFC15030800

# Description

The FC and BFC series of filter cards have been designed to complement **ADVANCED** Motion Controls' servo drives. These filters contain two inductors for single phase loads and three inductors for three phase loads.

Inductive filter cards have two typical applications:

 To increase the inductance to meet the minimum load inductance requirement of ADVANCED Motion Controls servo drives.

Some motors have inductances that are less than the minimum load inductance requirement for the servo drive. For example, "basket-wound" and "pancake" motors do not have a conventional iron core rotor so the winding inductance is usually less than 25  $\mu H.$  For this type of application the filter card should be sized so the total inductance of the motor plus filter card meets or exceeds the inductance requirements of the servo drive. The filter card must also be rated to the required current.

2. To reduce the DV/DT of the motor outputs.

The main source of emitted drive noise is the high DV/DT (typically about 1V/nanosecond) of the drive's output power stage. Unfiltered motor outputs can introduce noise in digital encoder signals. For applications with noise sensitive devices (e.g. video cameras, magnetic/capacitive sensors) the use of an external inductive filter card may reduce emitted noise.

Note: Most applications do not require external filters.

#### Features

- Increases Load Inductance
- Small Size, Low Cost, Ease of Use
- Provides Dramatic Noise Reduction

#### **Agency Approvals**



US and Canadian safety compliance with UL 508c, the industrial standard for power conversion electronics. UL registered under file number E140173. Note that machine components compliant with UL are considered UL registered as opposed to UL listed, as would be the case for commercial products.



Compliant with European CE for both the Class A EMC Directive 2004/108/EC on Electromagnetic Compatibility (specifically EN 61000-6-4:2007 and EN 61000-6-2:2005) and LVD requirements of directive 2006/95/EC (specifically EN 60204-1:2006), a low voltage directive to protect users from electrical shock.



RoHS (Reduction of Hazardous Substances) is intended to prevent hazardous substances such as lead from being manufactured in electrical and electronic equipment.

Toll Free Phone (877) SERV098 Toll Free Fax (877) SERV099 www.electromate.com sales@electromate.com

(5.30x4.48x1.71)

1.43 (3.16)

(6.84x4.48x2.06)

1.63 (3.60)



mm (in)

kg (lbs)

°C (°F)

(2.23x1.10x0.62)

0.027 (0.06)

(2.57x2.02x1.01)

0.14 (0.32)

## **SPECIFICATIONS**

				Power Specifica	tions			
Description	Units	FC1010	FC10010	FC15030	BFC1010	BFC10010	BFC15030	BFC15030800
Inductance (Line to Line)	μН	20	200	300	20	200	300	300
Continuous Current	А	10	10	30	10	10	30	30
Voltage Rating	VDC	200	250	400	200	250	400	800
Capacitance (C)	μF	-	.01	.068	-	.01	-	-
			Me	echanical Specifi	cations			
Description	Units	FC1010	FC10010	FC15030	BFC1010	BFC10010	BFC15030	BFC15030800
Connector	-	Screw Terminals						
Size (HvWvD)	mm (in)	56.5x28.0x15.8	65.3x51.3x25.7	101.6x88.9x44.5	56.5x28.6x15.8	65.3x64.8x25.7	134.6x113.7x43.5	173.7x113.7x52.

(4.00x3.5x1.75)

0.95 (2.1)

(2.23x1.13x0.62)

0.037 (0.08)

-40 - 75 (-40 - 167)

(2.57x2.55x1.01)

0.21 (0.46)

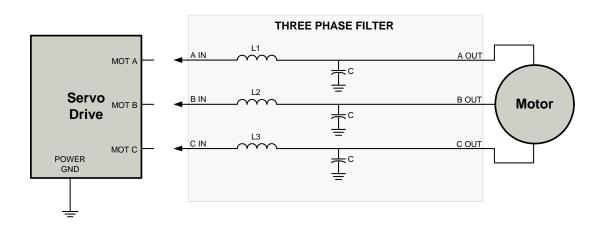
## **BLOCK DIAGRAM**

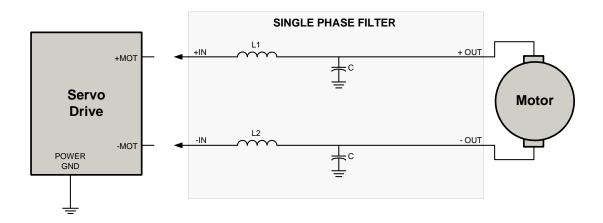
Operating Temperature

Size (HxWxD)

Weight

Range



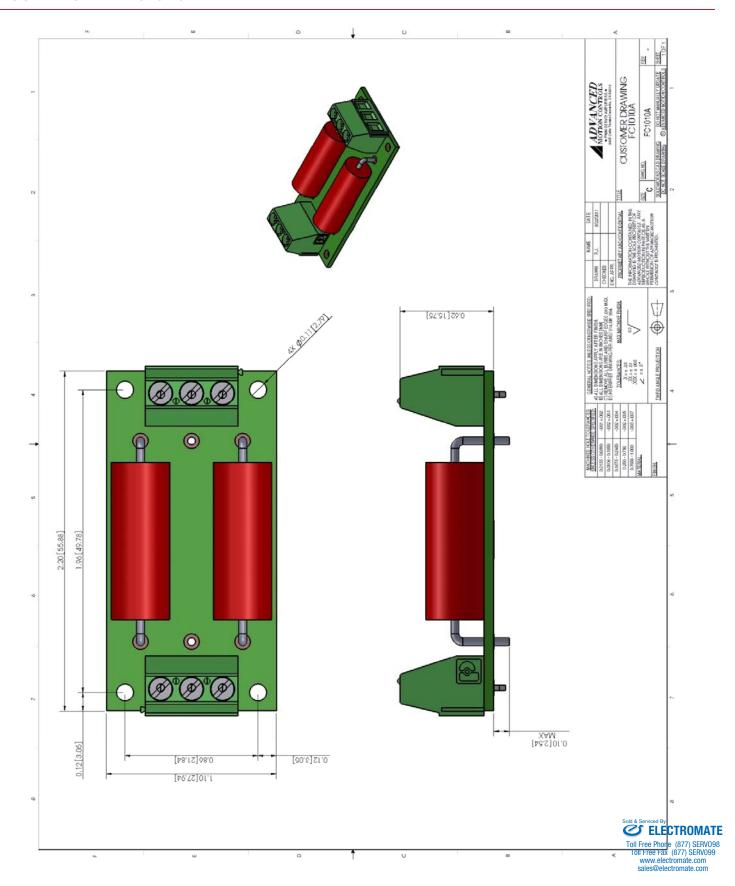


NOTE: Capacitor is not used on all models. See Specifications above for applicable capacitance values

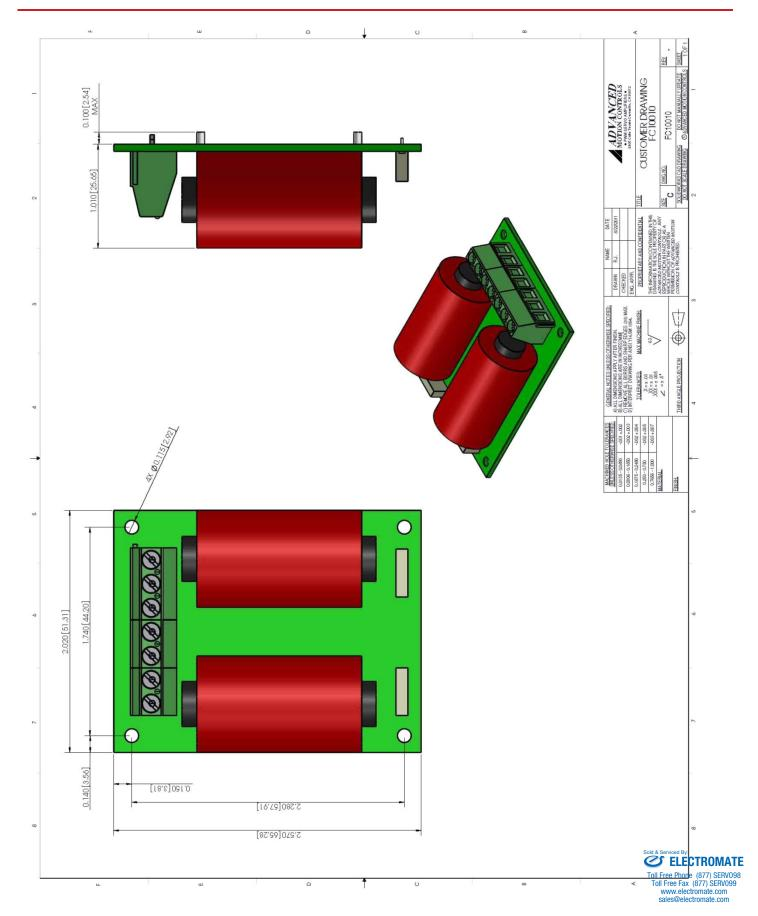
Control of the capacitance values of the capa



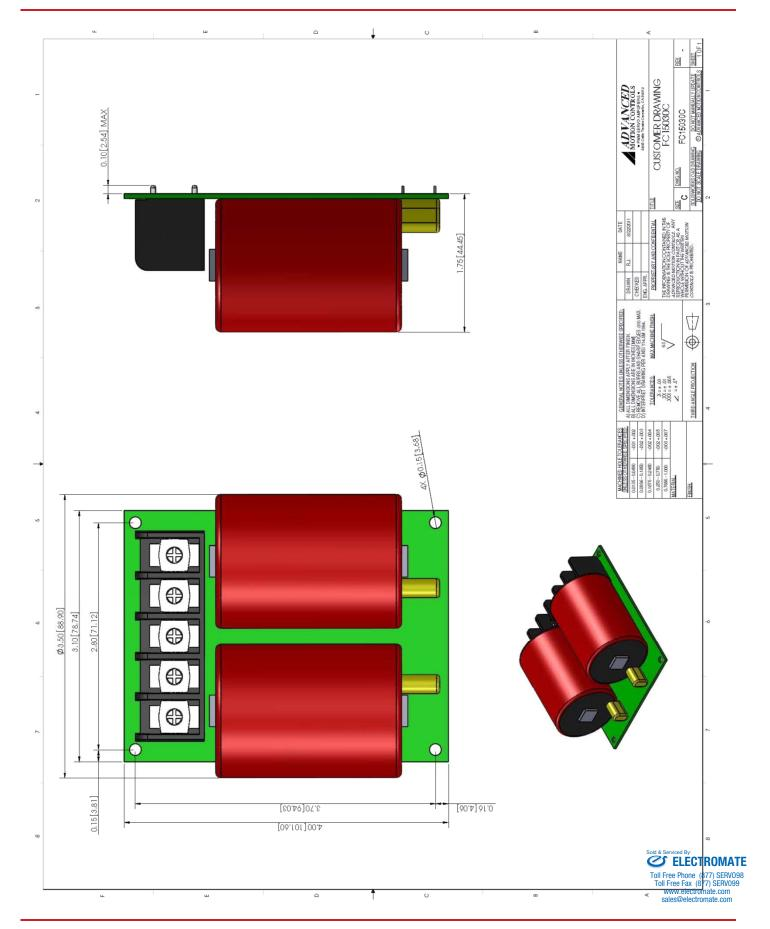
## MOUNTING DIMENSIONS



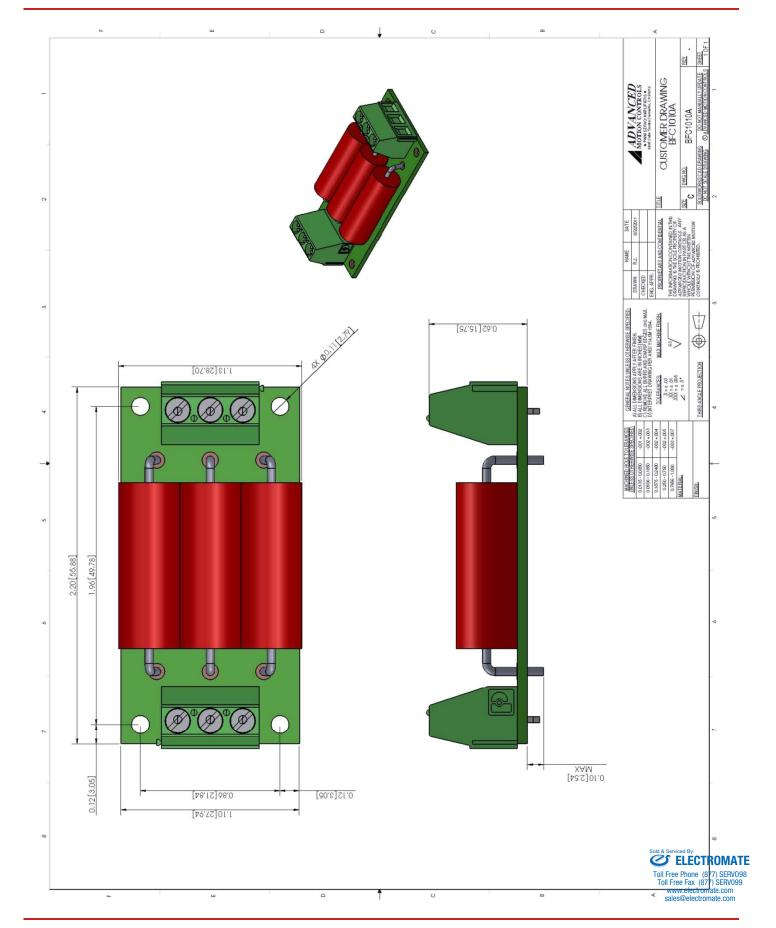




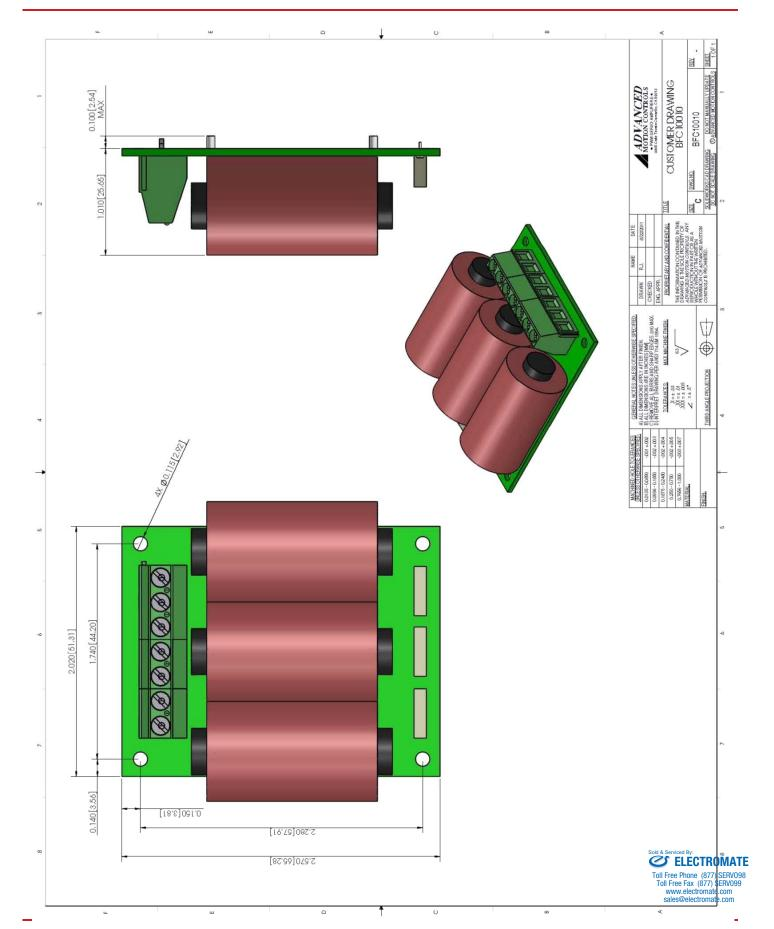




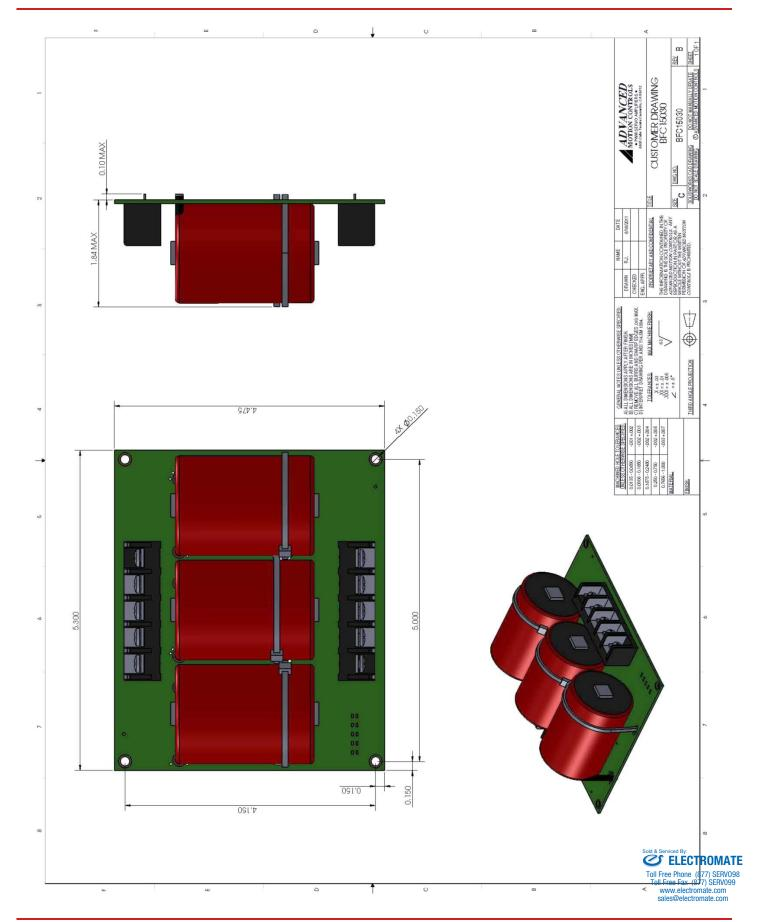




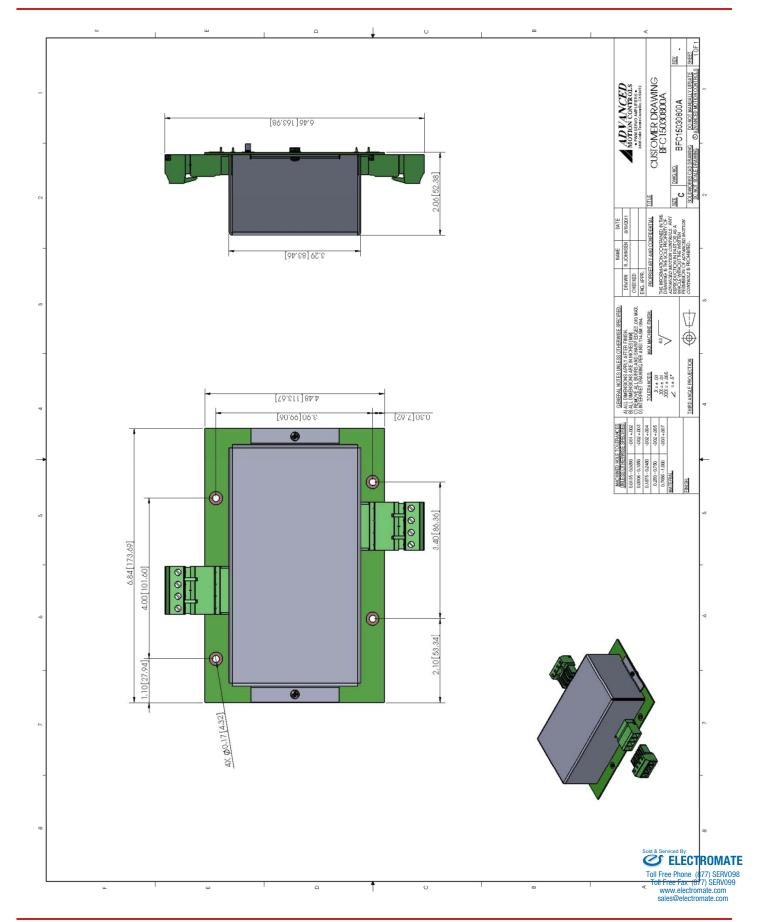














#### **CUSTOMIZATION INFORMATION**

ADVANCED Motion Controls' products are available in many configurations. All models listed in the selection tables of the website are readily available, standard product offerings.

ADVANCED Motion Controls also has the capability to promptly develop and deliver specified products for OEMs with volume requests. Our Applications and Engineering Departments will work closely with your design team through all stages of development in order to provide the best servo drive solution for your system. Equipped with on-site manufacturing for quick-turn customs capabilities, ADVANCED Motion Controls utilizes our years of engineering and manufacturing expertise to decrease your costs and time-to-market while increasing system quality and reliability. Feel free to contact Applications Engineering for further information and details.

### **Examples of Customized Products**

- Optimized Footprint
- ▲ Private Label Software
- ▲ OEM Specified Connectors
- No Outer Case
- ▲ Increased Current Resolution
- ▲ Increased Temperature Range
- ✓ Integrated System I/O

- ▲ Tailored Project File
- ▲ Silkscreen Branding
- ▲ Optimized Base Plate
- ▲ Increased Current Limits
- ▲ Increased Voltage Range
- Conformal Coating
- ▲ Multi-Axis Configurations
- ▲ Reduced Profile Size and Weight

#### **Available Accessories**

ADVANCED Motion Controls offers a variety of accessories designed to facilitate drive integration into a servo system. Visit <a href="https://www.a-m-c.com">www.a-m-c.com</a> to see which accessories will assist with your application design and implementation.

