

# Mercury $II^{\text{\tiny TM}}$ 6000V Series

### High Performance Encoders with Digital Output

High Resolution and Accuracy with Linear or Rotary Glass Scales



Resolution

Linear: 5µm to 1.22nm Rotary: 20k to 268M CPR

### Accuracy

Glass Scales: Linear: ± 1µm available ± 1.5µm to ± 5µm standard Rotary: Up to ± 2.1 arc-sec

### Outputs

A-quad-B, Index Pulse, Dual Limits, and Alarm

**Scales** Same Sensor for Linear or Rotary

Vacuum 10<sup>-8</sup> Torr

The new Mercury II 6000V Encoder Series represents a breakthrough in performance, offering class-leading resolution and accuracy; digital output; the smallest sensor size; unmatched versatility, robustness, smart programmable features; easy installation and 10<sup>-8</sup> Torr vacuum rating.

### **Mercury II: The Next Generation**

### High-Resolution Digital Output

MicroE Systems revolutionized encoder technology with the original Mercury encoder family. Smaller, faster, and smarter than anything before, it set the standard for innovation. Now Mercury II, MicroE System's newest family of reflective incremental encoders, takes another giant step forward by giving you "best-in-class" performance, unparalleled versatility, superior robustness, and unmatched ease of use. You get all of this from a single encoder system.

The MII 6000V sensor is vented and constructed with vacuum compatible materials and designed for a 48 hour bake out at 150°C. Color coded bare leads are provided for customer termination.

### System Features at a Glance

- High-resolution interpolated digital output resolution from 5µm to 1.2nm
- Extremely low cyclical error only ± 20nm provides smooth velocity control
- Small sensor 8.1mm tall sensor fits tight spaces
- Faster up to 5m/s at 0.1µm resolution
- Smarter programmable resolution in integer steps
- Linear glass scales for high accuracy
- Optical index and left / right limits

### **Table of Contents**

System & Sensor											.Pg.	1-6
Electronics											0	
SmartPrecision II Software											.Pg.	9-10

- Bi-directional optical index is repeatable to 1LSB
- Low power consumption; low heat generation at the sensor
- High tolerance to scale contamination
- Broadest alignment tolerances
- Status LED's in the connector show encoder status at a glance
- Software for setup, programmable features, monitoring and diagnostics
- RoHS and CE compliant

### **Optional Features**

- Glass scale length or diameter: Linear lengths from 10mm to 1m or custom
- Rotary diameters from 44mm to 121mm or custom
- SmartPrecision<sup>™</sup> II Software



Scales	Pg. 11-12
Ordering Information	Pg. 13-14



### **System Configurations**

**Standard and Optional Equipment** 

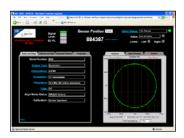
### Mercury II<sup>™</sup> 6000V Series Smart Encoder Systems

Standard Equipment



### **Mercury II 6000V Series**

**Optional Equipment** 




#### SmartPrecision II Software

The software performs setup, monitoring and diagnostics, includes displays for encoder output, multiple data plots, and is used for programmable functions. It is built into the ATMII5000 Alignment Tool; use is optional. See Page 9 for details. Requires Ethernet cable.

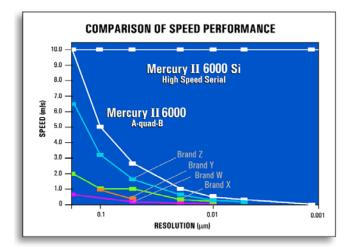


### **MII 6000V System Features at a Glance**

The Mercury II<sup>™</sup> 6000V Series is built on the field-proven Mercury technology platform. Known for being smaller, smarter and faster, Mercury II builds on the original Mercury<sup>™</sup> series and adds increased performance, versatility, robustness, and ease-of-use.

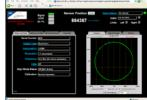


- Small, low-mass sensor with ultra low Z-height fits in compact motion systems
- Superior resolution and accuracy resolutions up to 1.22nm (linear), 268M CPR (rotary); short-travel accuracy of ± 20nm typical (linear glass scales); up to ± 1µm (linear glass scales up to 130mm long)
- High-speed operation up to 5m/s at 0.1µm resolution
- Versatility one sensor works with linear or rotary glass scales



- Broad sensor alignment tolerances, and the alignment tool's built-in red/yellow/green setup LEDs and pushbutton setup, make setup fast and eliminate ancillary setup instruments
- Low sensor power consumption and heat generation electronics in the sensor are minimized to achieve the lowest possible power consumption and associated heat generation, making the motion stage more thermally stable. Sensor power consumption is just 50mA at 5V DC.

- Low power consumption only 50mA at the sensor, and 180mA with A, B, I, LL and RL outputs terminated for the whole encoder system
- Status LED's in the connector show encoder signal strength and limit status at a glance
- Robustness features include all differential digital outputs, all digital signals from the sensor, and double-shielded cabling for superior EMI/RFI immunity; scale contamination resistance insures encoder operation even with fingerprints, oil, dust and other forms of contamination
- Dual optical limits have differential outputs and reduce motion system cabling; limit markers fit right on the 6mm wide scale for maximum space savings
- Included software makes setup, motoring and diagnostics easy; Ethernet connectivity allows you to use any computer



### Smallest Sensor, Lowest System Height, Smallest <sup>Toll Free Fax</sup> (877) SERV099 Scale System, Broader Alignment Tolerances, and More

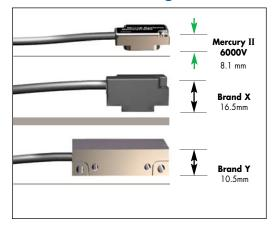
Why Mercury II<sup>™</sup> Encoders Make It Easier To Design High Performance Into Your Equipment

### **Mercury II Can Reduce System Size and Cost**

Mercury II 6000V's sensor height is 23% shorter than competitive encoders, making it easier to fit into your design. This reduction can also cut motion system weight and cost by allowing the use of smaller motors and stages. Mercury II 6000V's optical index and limit markers are placed within the 6mm width of the scale, saving even more space by eliminating external index

### **Lowest Sensor Height**

and limit magnets.



### **Smallest System**

### **Mechanical Dimension Comparison\***

٨	Aercury II 6000V	Brand X	Brand Y	Mercury II vs. Best Competitor
Sensor Z height	8.1mm	16.5mm	10.5mm	23% better
Standoff tolerance	± 0.15mm	± 0.1mm	± 0.1mm	50% better
Scale System width*	* 6.0mm	20.0mm	15.3mm	155% better


Sold & Serviced By

**ELECTROMATE** 

Toll Free Phone (877) SERV098

\*Based on published specifications for encoders with digital output \*\*Scale system width including index and limits

### Theta Z Alignment Tolerance



### Eliminate the Frustration of Touchy Encoder Alignment

With Mercury's patented PurePrecision<sup>™</sup> optics, you can push the sensor against your reference surface, tighten the screws and you're finished. Try that with Brand X or Y.

This performance is possible thanks to relaxed alignment tolerances, particularly in the theta Z axis. Mercury II offers a  $\pm 2^{\circ}$  sweet spot – that's a 300% improvement over the best competitive encoder. And that will result in dramatic savings in manufacturing costs.

No other commercially available encoder is easier to align, easier to use, or easier to integrate into your designs.

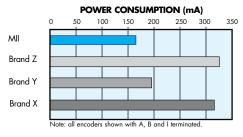
### Alignment Tolerance Comparison\*

	Mercury II***	Brand X	Brand Y	Mercury II vs. Best Competitor
theta Z	± 2.0°	± 0.006°	± 0.5°	Mercury is 300% better
theta Y	± 1.0°	unspecified	± 1.0°	
theta X	± 1.0°	± 0.1°	± 1.0°	

\*Based on published specifications for encoders with digital output

\*\*\*Measured at a constant temperature for one axis at a time with all other axes at their ideal positions

### **Lowest Power Consumption**



MII 6000V uses advanced electronics, giving MII 6000V the lowest power consumption of any high-performance digital-output encoder:

- Lowest heat generation / dissipation
- Cost and size savings in the controls / drives
- More system design flexibility



### **MII 6000V System Specifications**

**Resolution and Maximum Speed Tables** 

Mercury II<sup>™</sup> 6000V Series systems have programmable interpolation from x4 to x16384 in integer steps. Below is a table of sample values. For applications requiring up to 10m/s at full resolution, use the MII6800Si with high speed serial interface.

### Linear - 20µm grating pitch

Maximum Interpolation	Resolution	Maximum Speed*
x 4	5.000µm/count	10000mm/sec
x 10	2.000µm/count	10000mm/sec
x 20	1.000µm/count	10000mm/sec
x 40	0.500µm/count	10000mm/sec
x 80	0.250µm/count	10000mm/sec
x 100	0.200µm/count	10000mm/sec
x 200	0.100µm/count	5000mm/sec
x 400	0.050µm/count	2500mm/sec
x 1000	20.0nm/count	1000mm/sec
x 2000	10.0nm/count	500mm/sec
x 4000	5.00nm/count	250mm/sec
x 8000	2.50nm/count	125mm/sec
x 16384	1.22nm/count*	61mm/sec

<sup>†</sup> Value rounded for readability; use the formula [20µm/interpolation multiplier] to calculate the exact resolution in units of µm/count.

### Rotary - 20µm grating pitch

Rotary	Fundamental	Interpolation
Glass Scale	Resolution	Note: The range of available values is x4
Diameter		to x16384 in integer steps; example values below.

44.45mm	5000 CPR	x4	x20	x40	x400	x1000	x4000	x16384
	interpolated resolution (CPR)	20000	100000	200000	2000000	5000000	20000000	81920000
	interpolated resolution (arc-sec/count)**	64.8	12.96	6.48	0.648	0.259	0.0648	0.01582
	interpolated resolution (µrad/count)**	314	62.8	31.4	3.14	1.257	0.314	0.0767
	maximum speed* (RPM)	6000V	6000V	6000V	1500	600	150	36.6
63.50mm	8192 CPR	x4	x20	x40	x400	x1000	x4000	x16384
	interpolated resolution (CPR)	32768	163840	327680	3276800	8192000	32768000	134217728
	interpolated resolution (arc-sec/count)**	39.6	7.91	3.96	0.396	0.1582	0.0396	0.00966
	interpolated resolution (µrad/count)**	191.7	38.3	19.17	1.917	0.767	0.1917	0.0468
	maximum speed* (RPM)	3660	3660	3660	915	366	91.5	22.3
120.65mm	16384 CPR	x4	x20	x40	x400	x1000	x4000	x16384
	interpolated resolution (CPR)	65536	327680	655360	6553600	16384000	65536000\	/ 268435456
	interpolated resolution (arc-sec/count)**	19.78	3.96	1.978	0.1978	0.0791	0.01978	0.00483
	interpolated resolution (µrad/count)**	95.9	19.17	9.59	0.959	0.383	0.0959	0.0234
	maximum speed* (RPM)	1830	1830	1830	457	183.1	45.7	11.17

\* Maximum speed produces an encoder quadrature output of 50 million states per second (12.5MHz). See p. 8 for additional output frequencies. Maximum speeds shown above will be reduced if a lower quadrature output frequency is selected.

\*\*Resolution values shown are approximate. To calculate exact resolution values, convert from CPR (Counts Per Revolution) to the desired units.

To calculate desired rotary interpolation multiplier, use the following equation: Interpolation Multiplier = Desired Resolution (CPR)/Fundamental Scale Resolution (CPR).

Note: Specifications assume XOR function which is available in all standard controllers.



Vacuum Encoder

System

## **MII 6000V System Specifications**

### **System**

#### Scales:

#### • Linear glass scales for high accuracy

Rotary alass scales for rotary applications

- Kolary glass scales for folary applications			
Grating Period	20µm		
Signal Period	20µm		
System Resolution	5µm - 0.00122µm* in integer interpolation steps (factory set or user programmed using included		

SmartPrecision<sup>™</sup> II Software)

\*Value rounded for readability; use the formula [20µm/interpolation multiplier] to calculate the exact resolution in units of µm/count.

Linear accuracy**	
	Glass Scales
Short-travel Accuracy	$\pm$ 20nm typical over any 20 $\mu$ m movement
Long-travel Accuracy	High accuracy grade: ≤ ±1µm for scales up to 130mm ≤ ±2µm for scales from 130mm to 1m
	Standard accuracy grade: ≤ ±1.5µm for scales up to 130mm ≤ ±5µm for scales from 130mm to 1m

\*\*Maximum error over the specified movement when compared to a NIST-traceable laser interferometer standard, used at room temperature.

Rotary Accuracy*	Scale O.D.	Microradians	Arc-Seconds
	44.45mm	± 38	± 7.8
	63.50mm	± 19	± 3.9
	120.65mm	± 10	± 2.1

Index: optical index is bi-directional and full speed. Note: after power up, the index mark must be passed once at  $\leq 1 \text{ m/s}$  for proper operation. Limits: separate left and right limits

### **Sensor Size**

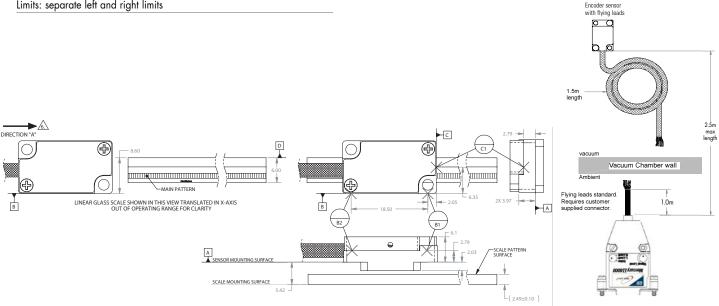
W: 12.	
	.70mm
L: 22.	.61mm

### **Operating and Electrical Specifications**

Vacuum:	10 <sup>-8</sup> Torr, negligible outgassing
Bake Out:	Up to 150°C; up to 48 hours, non-operating
Power Supply:	5VDC ±5% @ 140mA (No outputs terminated) @ 180mA (A, B, I, and both limits terminated); 50mA at the sensor
Temperature	
Operating:	0 to 70°C
Storage:	-20 to 85°C
Humidity:	10 - 90% RH non-condensing
EMI:	CE Compliant
Shock:	300G 0.5 ms half sine (Sensor)
Vibration:	30G @ 17Hz
Sensor Weight:	3g (Sensor without cable)
Cable:	The 1.5m vacuum-compatible cable is EMI shielded and comes standard with color coded bare leads for customer termination at the vacuum bulkhead. Custom cable lengths and connectors are available.

### **Reliability Information**

5 year Expected Reliability: >99.8% under normal operating conditions.



NOTE:

Sensor shown with 6mm wide glass scale. Refer to the Mercury II<sup>™</sup> 6000V interface drawings for additional dimensional details and important notes.

### Mercury II<sup>™</sup> 6000V Electronics





The Mercury II<sup>™</sup> 6000V series encoders are optimized to achieve the smallest sensor with the lowest power consumption, while delivering high resolution and accuracy. This compact, versatile system includes the following features:

- Programmable interpolation level and output bandwidth
- Accuracy optimization sensor signals are automatically optimized to improve system accuracy and maximize repeatability
- Bi-directional index output pulse with repeatability of 1LSB
- A-Quad-B tri-state output alarm for low signal
- All settings and setup parameters are stored in non-volatile memory
- Superior EMI/RFI immunity all outputs are differential; CE compliant
- Status LED's in the connector show the encoder's operational status at a glance

### **Programmable Interpolation**

The sensor has programmable interpolation that is selectable over the range x4 to x16,384 in integer steps (depending on model), providing output resolutions that can be matched to your application requirements. This feature allows customers to reduce inventory and field spare parts costs since one electronics module can be programmed for many different resolution requirements and different motion axes. Motion system development engineers also benefit from the flexibility of programmable interpolation by allowing them to vary the encoder's resolution during motion system loop tuning and optimization. Linear resolutions can range from 5µm to 1.2nm in convenient increments and rotary resolutions from 20k CPR to 268 million CPR. Specify the interpolation value at the time of ordering or select the interpolation at your site using SmartPrecision II Software.

### **Programmable Maximum Output Frequency**

For encoder applications combining high resolution and high speed, the sensor supports up to 50 million quadrature state changes per second\*. By specifying the maximum output frequency to match your controller's capability - ranging from approximately 0.098 to 50 million quadrature state changes per second - the Mercury II encoder system will never produce encoder counts faster than your controller can read them. Specify the encoder's maximum output frequency at the time of ordering or select the setting at your site using MicroE's SmartPrecision II Software.

### **Dual limits**

Mercury II includes independent left and right limits with differential TTL outputs.

The limit outputs are momentary. The TTL output for limits is active-low, making them electrically fail-safe. Limit outputs can be configured for active-low or active-high at the time of ordering, or by the customer using SmartPrecision II Software, to match your controller's requirement.

 "Quadrature state changes per second" is the reciprocal of "dwell time" or "edge separation". For example, 50 million states per second = 0.02 µsec dwell time.

### **Programmable Low Pass Filter**

The Mercury II 6000V has a programmable low-pass output filter for enhanced performance in low speed applications. The filter can be disabled for full bandwidth or set from 0.01 - 100kHz in steps of 0.01kHz, where the frequency is -3dB output roll off.

### **Alignment Tool**



### **Alignment Tool Features**

- Provides fast and easy sensor alignment, index setup and limit setup
- Status and setup LED's: red / yellow / green signal strength LED's assist during setup and provide diagnostics at a glance; status LED's for both limits; power-indicating LED
- Includes AC/DC power supply
- Use pushbutton or software for setup
- Built-in SmartPrecision II Software for setup, monitoring, and diagnostics; only a web browser is needed (use of software is optional)
- Ethernet software connectivity supports remote connection to the Alignment Tool and MII6000V encoder, and multiple encoders / computers

Note: Alignment Tool and software not for use while in servo control

### Mercury II<sup>™</sup> 6000V Outputs



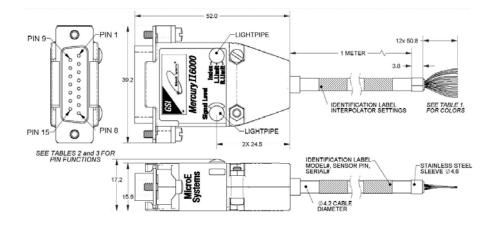
### Mercury II 6000V

Series Outputs:

15-pin standard Male D-sub connector

PIN	Function
1	Right Limit+
2	Ground
3	Right Limit–
4	Index-
5	В-
6	A-
7	5V
8	5V
9	Ground
10	Left Limit+
11	Left Limit-
12	Index+
13	B+
14	A+
15	Alarm

### **Mechanical Information - 15 pin Connector**



NOTE:

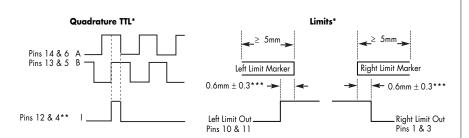
Tri-state alarm: A and B are tri-stated if the encoder signal becomes too low for reliable operation

### **Maximum Quadrature Output Frequency**

Output Frequency (MHz)	A-Quad-B Output Rate (millions of states/sec)	Dwell Time (or edge separation) (µsec)
12.50	50.00	0.02
6.25	25.00	0.04
3.125	12.50	0.08
1.563	6.25	0.16
0.781	3.125	0.32
0.391	1.5625	0.64
0.195	0.78125	1.28
0.098	0.390625	2.56
0.049	0.1953125	5.12
0.024	0.09765625	10.24

\*Values shown are approximate. Exact values may be calculated as follows: Output Frequency = 12.5MHz / 2<sup>n</sup> where n = number of steps below 12.5MHz, or Output Rate = 50 / 2<sup>n</sup> where n = number of steps below 50 million states per second.

### **Output Signals**

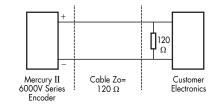


\*Output signals are differential. Inverse signals are not shown for clarity.

\*\*Note: At some interpolation values the index pulse may be aligned with other states of A or B than the ones shown.

\*\*\*Above are with reference to the sensor's optical centerline (see interface drawings).

### Signal Termination for A-quad-B, Index and Limits





### **SmartPrecision<sup>™</sup> II Software**

	59.254.2.176/index.htm?nav=18pl	ot=18screenres=28plc	t=18persist=28signal	s=28reset=Rese	t 💙 🔁 G	io
Back 🔹 🜍 🔹 😰 🏠 🍟 Links 🗃 MicroE Systems						
Micrel Systems* Signal	Sensor Position	Reset	Alarm Status:	No Alarms		
Level	004007		Index:	not at index		
artPrecision** II Software 82.1%	884387	nanometers	Limits:	Left 🔵	Right 🔵	
MI 5800						
Status and Setup Calibrate and Align Advanced Features	Properties	Lissajous	Signal Streng		Position	
Serial Number: 8036		100% Corrected Signa	Elosajous Pi	Raw	v Signal	
Output Type: Quadrature	— I I					
		1				
Interpolation: x16384		60%				
Resolution: 1.2 nanometers						
Frequency: 12.5 MHz (50 million states/	sec)					
Filter: Off		0%				
Align Mode Status: Off [AGC Active]						
Calibration: Normal Operation		50%				
		100%				
		100% 50	o% ot. □ Raw Sin-Cos	50%	100%	
Help		Signals to Plo	Plot Persistence:	Long -	5III-COS	
			interest of the second s	Trong		

### Why use software with an encoder?

Mercury II<sup>™</sup> 6000V's Alignment Tool includes include built-in SmartPrecision II Software. The Alignment Tool's pushbutton setup process does not require use of the software, however SmartPrecision II Software adds unique functionality:

- Monitor encoder operation using digital readouts and data plots such as Lissajous
- Get support from trained MicroE Systems' support personnel for diagnosing customer equipment, no matter where the equipment is located throughout the world
- Use Mercury II's programmable features for more rapid integration and motion system optimization
- Perform encoder setup with the convenience and step-by-step prompts of a software interface

Included with every Mercury II 6000V Alignment Tool, SmartPrecision II Software can perform setup, monitoring, and diagnostic functions locally or remotely across a LAN or WAN. It operates from the encoder using simple Java commands and thus does not require any software to be installed on the computer other than a standard web browser (such as Internet Explorer). Compatible with numerous web browsers and operating systems, its features include simultaneous displays of:

- Position in engineering units
- Lissajous plot
- Encoder signal level
- Status of software alarms, index and limits
- Status of programmable encoder settings
- Encoder serial number

### SmartPrecision<sup>™</sup> II Software



### **Functions:**

- Setting of programmable features, including interpolation in integer steps and quadrature output frequency
- Encoder Calibration
- View the Software Alarm Details

### Program Mercury II<sup>™</sup> Encoder Electronics

• Set interpolation in

integer steps from

(Mercury II 6800)

x4 to x16,384

	Encoder Settings
Output Type	⊙ Quadrature ◯ Serial
interpolation:	x 16304
Output Frequency	12.5 MHz (50 million states/sec)
Low Pass Filter.	O Filter On O Filter Off Frequency NVA KHz
Click	to change settings Apply

- Set maximum output frequency to match your controller
- Disable / enable low-pass filter and set filter roll-off frequency
- Set limit logic when necessary to match your controller's requirements

### Install Mercury II 6000V Encoders

- Align sensor using Signal Level display and Lissajous data plot
- Locate index and see when sensor is over the scale's index mark
- Verify sensor output over length of scale using the Signal Strength plot

### Monitor Mercury II 6000V Encoder Operation

- Read encoder position in engineering units of your choice
- View data plots (software not for use while using Mercury II 6000V in servo control)
- Monitor software alarms and programmable settings

### Diagnose Mercury II 6000V Encoder Performance

- Capture signal data and email it to MicroE for rapid diagnostic support
- •View software alarms and programmable settings

### **Ethernet Connectivity Features**

The software resides in the Mercury II 6000V Alignment Tool as a 'web server' and is accessed using an Ethernet connection. The computer does not need any special software to be installed, so virtually any computer can connect instantly to a Mercury II 6000V Alignment Tool. Ethernet connectivity advantages include:

- High speed, network data connection supports many configurations: - one encoder with one computer
  - many encoders with one computer
  - several computers and one encoder
  - multiple encoders and multiple computers
  - one-to-one (no network), LAN, WAN, or router
- Securely connect to the encoder remotely for monitoring and field support through your company's Virtual Private Network
- The software's web server architecture can
- respond to a variety of requests (html pages, data requests, java plots, etc.)
- take requests from most operating systems
- take requests from a variety of sources (user with web browser, user-software, scripts, controller, etc.)
- Program your controller to communicate with the encoder using simple HTML web commands for 'observer' position data feedback or encoder status, including calibration, alarms, and limits
- Computer operating system independence and flexibility of interfacing to your own software without needing any dlls, drivers or any specific hardware or software configuration

### **Computer Requirements**

- Any computer with a web browser (such as Internet Explorer) and Java 2.0 installed and enabled
- Ethernet connection to a computer, LAN, WAN or router

### How To Order

SmartPrecision II Software is included with all Mercury II 6000V Alignment Tools and does not require any installation - just access it using your computer's web browser.





MicroE Systems offers a wide array of chrome on glass scales. Easy to install, choose from standard linear and rotary scales, or customized linear, rotary, and rotary segment scales where needed. Use linear glass scales when you need the highest accuracy.

### **Glass Scale Options**

- Standard linear: 10mm 1m (consult MicroE for longer lengths)
- Standard rotary: 44mm 121mm diameter, with or without hubs
- Custom linear\*: special lengths, widths, thickness, index mark locations, pre-printed index and limits, and special low CTE materials
- Custom rotary\*: special ID's, OD's (up to 304.8mm), index mark inside the main track and special low CTE materials
- Mounting of hubs for rotary scales: MicroE Systems can mount and align standard, custom, or customer-supplied hubs
- Rotary segments\*: any angle range; wide range of radius values

\*Custom scales or rotary segments are available in OEM quantities. Contact your local MicroE Systems sales office.

### **Linear Glass Scales**

The index is bi- directional, operates at all encoder speeds, and is repeatable to 1LSB.

Sold & Serviced By:

**Toll Free Phone** 

ELECTROMATE

Toll Free Fax (877) SERV099

www.electromate.com sales@electromate.com

The scale length that you specify for your application must be calculated as follows.

Glass Scale Length = Measuring Length + 5mm Example: A Measuring Length of 25mm is required, and limits will not be used. Scale Length = 25mm + 5mm = 30mm.

Index mark location and limit mark lengths can be customer-specified. Contact MicroE Systems.

### Standard Short Linear Scales

130mm and Shorter

Dimensions in mm.

### **Specifications**

Accuracy ±1.5µm standard accuracy grade ±1µm available (high accuracy grade)		Order the required Scale Length using model number MIILxxxx where xxxx = Scale length in mm (10mm - 1000mm). Example: (30mm Linear Glass Scale): MII030.
Material	Soda lime glass	
Typical CTE	8ppm/°C (Ultra-low CTE glass available)	
-		SCALE LENGTH (ML + 5mm)
	MEASURING LENG	
	MEASONING LENG	
2.50		
		6.00mm

#### = Mounting Surface Reference Edge D

Note: index and limit marks not shown.

-ΜΔΙΝ ΡΔΤΤΕΡΝ

Note: The following are only examples; you can order any size.

Æ

Model	MIIL018	MIIL030	MIIL055	MIIL080	MIIL105	MIIL130
Scale Length	18mm	30mm	55mm	80mm	105mm	130mm
Measuring Length -	13mm	25mm	50mm	75mm	100mm	125mm
Without Limits						
Measuring Length -	N/A	N/A	15mm	40mm	65mm	90mm
With Limits						

Custom scales available, including scales with pre-printed index and limits

2.49mm



### **Linear Glass Scales**

### **Standard Long Linear Scales**

131mm and Longer (Dimensions in mm.)

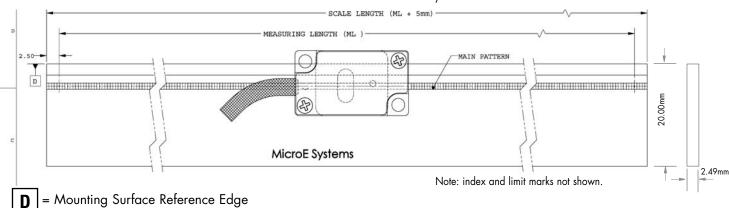
### **Specifications**

Accuracy	±5µm standard accuracy grade	xxxx = Sco
	±2µm available (high accuracy grade)	Example: for lengths
Material	Soda lime glass	
Typical CTE	8ppm/°C (Ultra-low CTE glass available)	Index ma

Order the required Scale Length using model number MIILxxxx where xxxx = Scale length in mm (10mm - 1000mm).

Example: (225mm Linear Glass Scale): MIIL225. Contact MicroE Systems for lengths greater than 1m.

Index mark location and limit mark lengths can be customer-specified. Contact MicroE Systems.



Note: The following are only examples; you can order any size.

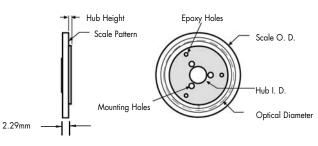
Model	MIIL155	MIIL225	MIIL325	MIIL425	MIIL525	MIIL1000
Scale Length	155mm	225mm	325mm	425mm	525mm	1000mm
Measuring Length -	150mm	220mm	320mm	420mm	520mm	995mm
Without Limits						
Measuring Length -	115mm	185mm	285mm	385mm	485mm	960mm
With Limits						

### **Rotary Glass Scales with Built-in Index**

### **Standard Rotary Scales**

### **Specifications**

Material	Soda lime glass
Typical CTE	8ppm/°C



Dimensions in mm

Model No.	Fundamental CPR	Scale Outer Diameter	Scale Inner Diameter	Optical Diameter	Hub Inner Diameter +0.013mm/-0.0000	Hub Height
MIIR4513	5000	44.45mm	12.70mm	31.83mm	6.358mm	1.27mm
MIIR6425	8192	63.50mm	25.40mm	52.15mm	12.708mm	1.52mm
MIIR12151	16384	120.65mm	50.80mm	104.30mm	25.408mm	2.03mm


Custom scales are available including larger diameters

# How to Order Mercury II<sup>™</sup> 6000V Encoder Systemsww.electromate.com

To specify your Mercury II encoder with the desired encoder model, level of interpolation, maximum output frequency, and limit logic, order the required quantities for each system model number below. Order scales and additional items using their model number. Call MicroE Systems' Rapid Customer Response team for more information at 781-266-5700.

#### MII6800V, A-quad-B Output, with Output Resolution from 5µm to 1.2nm

#### Example: MII6815V-AB-16384-1-1-0



### How to Order SmartPrecision Alignment Tool

Required for MII6000V setup. AC / DC Power Supply is included, 100-240 VAC / 50-60 Hz.

#### Example (Alignment Tool for MercuryII 6000V encoders, Europlug): ATMII5000-S-EU

<u>ATMII5000</u>	 <b>Connector</b>	— <u>Plug Type</u>
	S =	US = Power Supply with
	15-pin Std. D-sub	US Standard 2-prong plug
		EU = Power Supply with
		European Standard

2-prong plug

### **PurePrecision Linear Glass Scales**

(Standard accuracy grade)

#### Example (350mm Linear Glass Scale): MIIL350

<u>MIILxxxx</u> Where xxxx = Glass Scale Length in mm (10mm - 1000mm) (High accuracy grade scales: consult MicroE Systems)

Note:Index mark location and limit mark lengths can be customer-specified. Contact MicroE Systems.

Sold & Serviced By:

Toll Free Phone

ELECTROMATE

0





### **PurePrecision Rotary Glass Scales**

Example (44.45mm OD Rotary Glass Scale with Hub): MIIR4513-HI

<u>MIIRxxxx*</u> –	<u>Hub</u>
MIIR4513	NH = Without Hub
MIIR6425	HI = for R4513
MIIR12151	HJ = for R6425
	HK = for R12151

\*Custom versions are available

Note: rotary glass scales are shipped not mounted to hubs; hub mounting is available from MicroE Systems - contact us for information

### **Mercury II Encoders Are Fully RoHS-Compliant**

Mercury II is fully compliant with European Directive 2002/95/EC (Restriction of use of Hazardous Substances, "RoHS"). A Document of Compliance is available upon request. "Mercury<sup>™</sup>" is a brand name of MicroE Systems; Mercury and Mercury II encoders do not contain any mercury metal.

All specifications are subject to change.