FS/FE 55-RL

Through-beam laser sensor



Toll Free Phone (877) SERV098 www.electromate.com sales@electromate.com

PRODUCT HIGHLIGHTS

- Long range combined with precise laser light spot for extremely accurate small-part detection
- High switching frequency for the reliable detection of even the most rapid processes
- Sensor adjustment via teach-in and control input
- Plug and cable connection rotatable





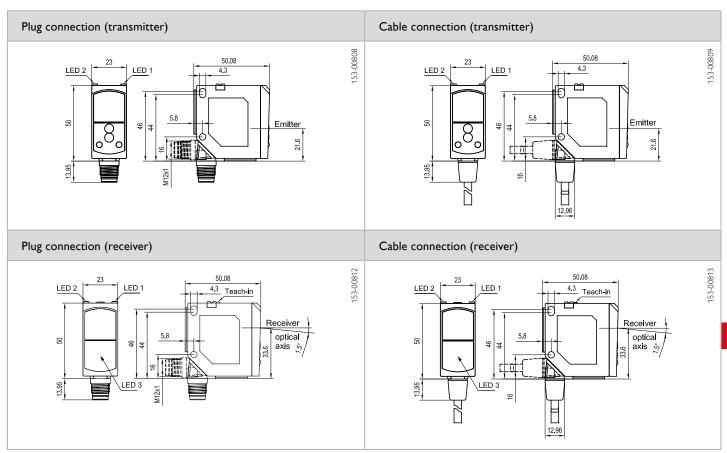
CE


Optical data		Functions		
Limit range	0 30 m	Indicator LED, green	Operating voltage indicator	
Operating range Type of light	0 25 m Laser, red. 655 nm	Indicator LED, yellow	Switching output indicator / contamination indicator	
Light spot size	See diagram	Indicator LED, red (receiver)	Alignment indicator	
Laser Class (IEC 60825-1)	1	Sensitivity adjustment (receiver)	Via Teach-in button and control input	
		Teach-in modes	Mode 1: during running process Mode 2: during standing process	
		Adjustment possibilities (receiver)	N.O./N.C. via Teach-in button and control input Button lock via control input	
		Default settings	Max, range and N.O.	
Electrical data		Mechanical data		
Operating voltage, +U _B	10 30 V DC ¹	Dimensions	50 × 50.1 × 23 mm	
No-load current, I ₀	≤ 30mA	Enclosure rating	IP 69K & IP 67 ²	
Output current, le	≤ 100 mA	Material, housing	PC-ABS	
Protective circuits	Reverse-polarity protection, U _B /	Material, front screen	PMMA	
	short-circuit protection (Q)	Type of connection	See selection table	
Protection Class	2	Ambient temperature: operation	-20 +60 °C³	
Power On Delay	< 300 ms	Ambient temperature: storage	-20 +80 °C	
Switching output, Q	PNP/NPN (see selection table)	Weight (plug device)	35 g	
Output function	N.O./N.C.	Weight (cable device)	125 g	
Switching frequency, f (ti/tp 1:1)	≤ 3500 Hz	Vibration and impact resistance	EN 60947-5-2	
Response time	140 µs			
Control input, IN (receiver)	+U _B = teach-in -U _B = button locked Open = normal operation			
Control input, TEST (transmitter)	+U _B = Test (transmitter off) -U _B / Open = normal operation			

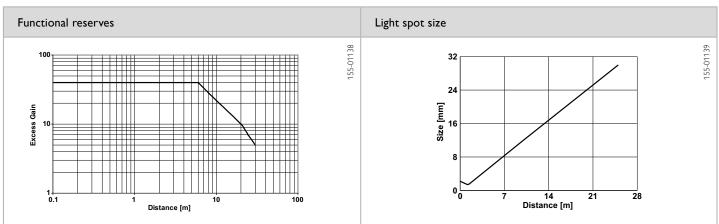
 $^{^{1}}$ Max. 10 % ripple, within U $_{\mathrm{BI}}$ \sim 50 Hz / 100 Hz 2 With connected IP 67 / IP 69K plug 3 UL: max. +45 $^{\circ}$ C

Operating range	Switching output	Type of connection	Part number	Article number
0 25 m	PNP	Plug, M12×1, 4-pin	FE 55-RL-PS-L4	620-21006
0 25 m	NPN	Plug, M12×1, 4-pin	FE 55-RL-NS-L4	620-21007
0 25 m	_	Plug, M12x1, 4-pin	FS 55-RL-L4	620-11002
0 25 m	PNP	Cable, 3 m, 4-wire	FE 55-RL-PS-K4	620-21009
0 25 m	NPN	Cable, 3 m, 4-wire	FE 55-RL-NS-K4	620-21010
0 25 m	_	Cable, 3 m, 4-wire	FS 55-RL-K4	620-11003









Accessories					
Connection cables	www.sensopart.com/en/accessories	Brackets	www.sensopart.com/en/accessories		